Outline

- Mandatory access control
- 2 Labels and lattices
- 3 LOMAC
- 4 SELinux

DAC vs. MAC

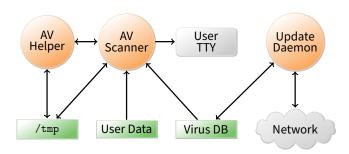
- Most people are familiar with discretionary access control (DAC)
 - Unix permission bits are an example
 - E.g., might set file private so that only group friends can read it:
 -rw-r--- 1 dm friends 1254 Feb 11 20:22 private
 - Anyone with access to information can further propagate that information at his/her discretion:
 - \$ Mail sigint@enemy.gov < private</pre>
- Mandatory access control (MAC) can restrict propagation
 - Security administrator may allow you to read but not disclose file
 - Not to be confused with Message Authentication Codes and Medium Access Control, also both "MAC"

1/43 2/43

MAC motivation

- Prevent users from disclosing sensitive information (whether accidentally or maliciously)
 - E.g., classified information requires such protection
- Prevent software from surreptitiously leaking data
 - Seemingly innocuous software may steal secrets in the background
 - Such a program is known as a trojan horse
- Case study: Symantec AntiVirus 10
 - Contained a remote exploit (attacker could run arbitrary code)
 - Inherently required access to all of a user's files to scan them
 - Can an OS protect private file contents under such circumstances?

Example: Anti-virus software



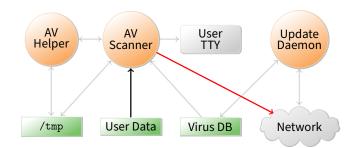
Scanner – checks for virus signatures

3 / 43

- Update daemon downloads new virus signatures
- How can OS enforce security without trusting AV software?
 - Must not leak contents of your files to network
 - Must not tamper with contents of your files

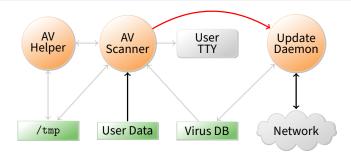
4/43

Example: Anti-virus software



- Scanner can write your private data to network
- Prevent scanner from invoking any system call that might send a network messages?

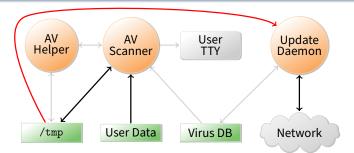
Example: Anti-virus software



- Scanner can send private data to update daemon
- Update daemon sends data over network
 - Can cleverly disguise secrets in order/timing of update requests
- Block IPC & shared memory system calls in scanner?

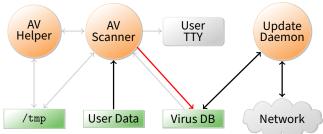
4/43 4/43

Example: Anti-virus software



- Scanner can write data to world-readable file in /tmp
- Update daemon later reads and discloses file
- Prevent update daemon from using /tmp?

Example: Anti-virus software



- Scanner can acquire read locks on virus database
 - Encode secret user data by locking various ranges of file

Outline

- Update daemon decodes data by detecting locks
 - Discloses private data over the network
- Have trusted software copy virus DB for scanner?

4/43

4 / 43

The list goes on

- Scanner can call setproctitle with user data
 - Update daemon extracts data by running ps
- Scanner can bind particular TCP or UDP port numbers
 - Sends no network traffic, but detectable by update daemon
- Scanner can relay data through another process
 - Call ptrace to take over process, then write to network
 - Use sendmail, httpd, or portmap to reveal data
- Disclose data by modulating free disk space
- Can we ever convince ourselves we've covered all possible communication channels?
 - Not without a more systematic approach to the problem

- Mandatory access control
- 2 Labels and lattices
- 3 LOMAC
- 4 SELinux

5 / 43

6/43

Bell-La Padula model [BL]

- View the system as subjects accessing objects
 - Access control: take requests as input and output decisions
- Four modes of access are possible:
 - execute no observation or alteration
 - read observation
 - append alteration
 - write both observation and modification
- An access matrix M encodes permissible access types
 - As in last lecture, subjects are rows, objects are columns
- The current access set, b, is (subj, obj, attr) triples
 - Encodes accesses in progress (e.g., open files)
 - At a minimum, $(S, O, A) \in b$ requires A permitted by cell $M_{S,O}$

Security levels

- A security level or label is a pair (c, s) where:
 - c =classification E.g., 1 =unclassified, 2 =secret, 3 =topsecret
 - s = category-set E.g., Nuclear, Crypto, Russia, ...
- (c_1, s_1) dominates (c_2, s_2) iff $c_1 \ge c_2$ and $s_1 \supseteq s_2$
 - L_1 dominates L_2 is sometimes written $L_1 \propto L_2$ or $L_1 \supseteq L_2$
 - Labels then form a *lattice* (partial order with lub & glb)
- Inverse of dominates relation is can flow to, written □ - $L_1 \sqsubseteq L_2$ (" L_1 can flow to L_2 ") means L_2 dominates L_1
- Subjects and objects are assigned security levels
 - level(S), level(O) security level of subject/object
 - current-level(S) subject may operate at lower level

 - Since level(S) is max, sometimes called S's clearance

7 / 43 8/43

Security properties

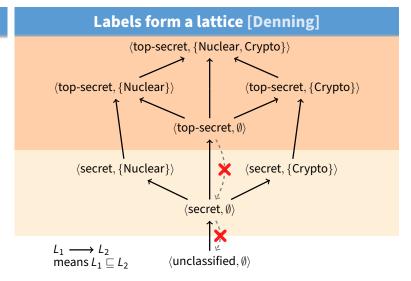
Two access control properties with respect to labels:

- The simple security or ss-property (DAC):
 - For any $(S, O, A) \in b$, if A includes observation, then level(S) must dominate level(O), i.e., level(O) \sqsubseteq level(S)
 - E.g., an unclassified user cannot read a top-secret document
- The star security or ⋆-property (MAC):
 - If any subject both observes O₁ and modifies O₂, then level(O₂) dominates level(O₁), i.e., level(O₁)
 □ level(O₂).
 - E.g., no subject can read a top secret file, then write a secret file
 - More precisely, given $(S, O, A) \in b$:

if A = r then level(0) \sqsubseteq current-level(S) "no read up"

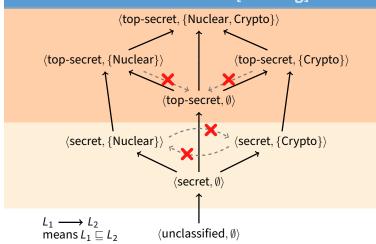
if A = a then current-level(S) \sqsubseteq level(O) "no write down"

if A = w then current-level(S) = level(O)



9/43

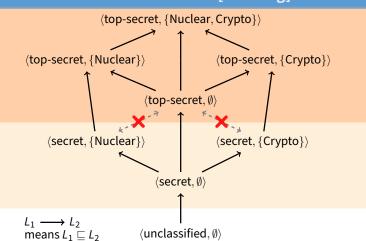
Labels form a lattice [Denning]



Labels form a lattice [Denning]

10/43

10/43



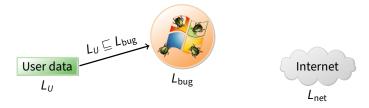
10 / 43

□ is transitive



- Transitivity makes it easier to reason about security
- Example: Label user data so it cannot flow to Internet
 - Policy holds regardless of what other software does

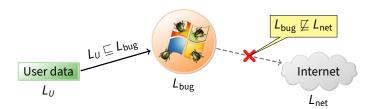
□ is transitive



- Transitivity makes it easier to reason about security
- Example: Label user data so it cannot flow to Internet
 - Policy holds regardless of what other software does
- Suppose untrustworthy software reads file
 - Process labeled L_{bug} reads file, so must have $L_U \sqsubseteq L_{\text{bug}}$

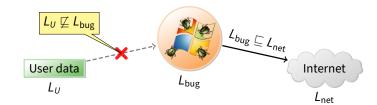
11/43 11/43

□ is transitive



- Transitivity makes it easier to reason about security
- Example: Label user data so it cannot flow to Internet
 - Policy holds regardless of what other software does
- Suppose untrustworthy software reads file
 - Process labeled L_{bug} reads file, so must have $L_U \sqsubseteq L_{\text{bug}}$
 - If $L_U \sqsubseteq L_{\text{bug}}$ and $L_U \not\sqsubseteq L_{\text{net}}$, it follows that $L_{\text{bug}} \not\sqsubseteq L_{\text{net}}$.

□ is transitive



- Transitivity makes it easier to reason about security
- Example: Label user data so it cannot flow to Internet
 - Policy holds regardless of what other software does
- Conversely, a process that can write to the network cannot read the file

11/43

11/43

Straw man MAC implementation

- Take an ordinary Unix system
- Put labels on all files and directories to track levels
- Each user U assigned a security clearance, level(U), on login
- Determine current security level dynamically
 - When U logs in, start with lowest curent-level
 - Increase current-level as higher-level files are observed (sometimes called a floating label system)
 - If U's level does not dominate current-level, kill program
 - Kill program that writes to file if current label can't flow to file label
- Is this secure?

No: Covert channels

- System rife with covert storage channels
 - Low current-level process executes another program
 - New program reads sensitive file, gets high current-level
 - High program exploits covert channels to pass data to low
- E.g., high program inherits read-only file descriptor
 - Can pass 4-bytes of information to low program in file offset
- Other storage channels:
 - Exit value, signals, file locks, terminal escape codes, ...
- If we eliminate storage channels, is system secure?

12/43

No: Timing channels

Example: CPU utilization

- To send a 0 bit, use 100% of CPU in busy-loop
- To send a 1 bit, sleep and relinquish CPU
- Repeat to transfer more bits

Example: Resource exhaustion

- High program allocates all physical memory if bit is 1
- If low program slow from paging, knows less memory available
- More examples: Disk head position, processor cache/TLB polution, ...

Reducing covert channels

- Observation: Covert channels come from sharing
 - If you have no shared resources, no covert channels
 - Extreme example: Just use two computers (common in DoD)
- Problem: Sharing needed
 - E.g., read unclassified data when preparing classified
- In general, can only hope to bound bandwidth of covert channels
- One approach: Strict partitioning of resources
 - Strictly partition and schedule resources between levels
 - Occasionally reapportion resources based on usage [Browne]
 - Do so infrequently to bound leaked information
 - Approach still not so good if many security levels possible

14/43

Declassification

- Sometimes need to prepare unclassified report from classified data
- Declassification happens outside of traditional access control model
 - Present file to security officer for downgrade
- Job of declassification often not trivial
 - E.g., Microsoft word saves a lot of undo information
 - This might be all the secret stuff you cut from document
 - Another bad mistake: Redact PDF using black censor bars over or under text, leaving text selectable (e.g., [Cluley1], [Cluley2])

16/43

Biba integrity model [Biba]

- Problem: How to protect integrity
 - Suppose text editor gets trojaned, subtly modifies files
 - Might mess up attack plans even without leaking anything
- Observation: Integrity is the converse of secrecy
 - In secrecy, want to avoid writing to lower-secrecy files
 - In integrity, want to avoid writing higher-integrity files
- Use integrity hierarchy parallel to secrecy one
 - Now security level is a $\langle c, i, s \rangle$ triple, where i = integrity
 - $\langle c_1, i_1, s_1 \rangle \sqsubseteq \langle c_2, i_2, s_2 \rangle$ iff $c_1 \leq c_2$ and $i_1 \geq i_2$ and $s_1 \subseteq s_2$
 - Only trusted users can operate at higher integrity (which is visually lower in the lattice—opposite of secrecy)
 - If you read less authentic data, your current integrity level gets lowered (putting you up higher in the lattice), and you can no longer write higher-integrity files

17/43

Outline

- Mandatory access control
- 2 Labels and lattices
- 3 LOMAC
- 4 SELinux

LOMAC [Fraser]

- MAC not widely accepted outside military
- LOMAC's goal: make MAC more palatable
 - Stands for Low water Mark Access Control
- Concentrates on Integrity
 - More important goal for many settings
 - E.g., don't want viruses tampering with all your files
 - Also don't have to worry as much about covert channels
- Provides reasonable defaults (minimally obtrusive)
- Has actually had impact
 - Originally available for Linux (2.2)
 - Now ships with FreeBSD
 - Windows introduced similar Mandatory Integrity Control (MIC)

18 / 43

19/43

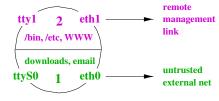
LOMAC overview

Subjects are jobs (essentially processes)

- Each subject labeled with an integrity number (e.g., 1, 2)
- Subjects can be reclassified on observation of low-integrity data
- Objects (files, pipes, etc.) also labeled w. integrity level
 - Object integrity level is fixed and cannot change
- Security: Low-integrity subjects cannot write to high integrity objects
- New objects have level of their creator

LOMAC defaults

[note: can-flow-to is downward; opposite of earlier diagram]



- Two levels: 1 and 2
- Level 2 (high-integrity) contains:
 - FreeBSD/Linux files intact from distro, static web server config
 - The console, trusted terminals, trusted network
- Level 1 (low-integrity) contains
 - NICs connected to Internet, untrusted terminals, etc.
- Idea: Suppose worm compromises your web server
 - Worm comes from network ightarrow level 1
 - Won't be able to muck with system files or web server config


20 / 43

The self-revocation problem

Self-revocation example

- Want to integrate with Unix unobtrusively
- Problem: Application expectations
 - Kernel access checks usually done at file open time
 - Legacy applications don't pre-declare they will observe low-integrity data
 - An application can "taint" itself unexpectedly, revoking its own permission to access an object it created

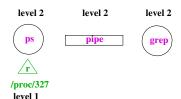
- User has high-integrity (level 2) shell
- Runs: ps | grep user
 - Pipe created before ps reads low-integrity data
 - ps becomes tainted, can no longer write to grep



22/43 23/43


Self-revocation example

- User has high-integrity (level 2) shell
- Runs: ps | grep user
 - Pipe created before ps reads low-integrity data
 - ps becomes tainted, can no longer write to grep



Self-revocation example

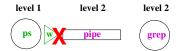
- User has high-integrity (level 2) shell
- Runs: ps | grep user
 - Pipe created before ps reads low-integrity data
 - ps becomes tainted, can no longer write to grep



23/43

Self-revocation example

- User has high-integrity (level 2) shell
- Runs: ps | grep user
 - Pipe created before ps reads low-integrity data
 - ps becomes tainted, can no longer write to grep



Solution

- Don't consider pipes to be real objects
- Join multiple processes together in a "job"
 - Pipe ties processes together in job
 - Any processes tied to job when they read or write to pipe
 - So will lower integrity of both ps and grep
- Similar idea applies to shared memory and IPC
- Summary: LOMAC applies MAC to non-military systems
 - But doesn't allow military-style security policies (i.e., with secrecy, various categories, etc.)

23/43 24/43

Outline

- Mandatory access control
- 2 Labels and lattices
- 3 LOMAC
- 4 SELinux

The flask security architecture

- Problem: Military needs adequate secure systems
 - How to create civilian demand for systems military can use?
- Idea: Separate policy from enforcement mechanism
 - Most people will plug in simple DAC policies
 - Military can take system off-the-shelf, plug in new policy
- Requires putting adequate hooks in the system
 - Each object has manager that guards access to the object
 - Conceptually, manager consults security server on each access
- Flask security architecture prototyped in fluke
 - Now part of SElinux

Following figures from [Spencer]

25/43

Architecture

Client Object Request Object Manager Policy Enforcement Enforcement Policy Policy Policy Policy Policy Policy

- Kernel mediates access to objects at "interesting" points
- Kicks decision up to external (user-level) security server

Challenges

- Performance
 - Adding hooks on every operation
 - People who don't need security don't want slowdown
- Using generic enough data structures
 - Object managers independent of policy still need to associate data structures (e.g., labels) with objects
- Revocation
 - May interact in a complicated way with any access caching
 - Once revocation completes, new policy must be in effect
 - Bad guy cannot be allowed to delay revocation completion indefinitely

27/43 28/43

Basic flask concepts

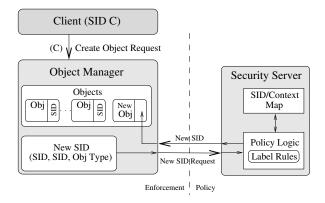
All objects are labeled with a security context

- Security context is an arbitrary string—opaque to object manager in the kernel
- Labels abbreviated with security IDs (SIDs)
 - 32-bit integer, interpretable only by security server
 - Not valid across reboots (can't store in file system)
 - Fixed size makes it easier for object manager to handle

• Queries to server done in terms of SIDs

- Create (client SID, old obj SID, obj type)? → SID
- Allow (client SID, obj SID, perms)? → {yes, no}

Creating new object



29/43 30/43

Security server interface [Loscocco]

- int security_compute_av(
 security_id_t ssid, security_id_t tsid,
 security_class_t tclass, access_vector_t requested,
 access_vector_t *allowed, access_vector_t *decided,
 u32 *segno):
- ssid, tsid source and target SIDs
- tclass type of target
 - E.g., regular file, device, raw IP socket, TCP socket, ...
- · Server can decide more than it is asked for
 - access_vector_t is a bitmask of permissions
 - decided can contain more than requested
 - Effectively implements decision prefetching
- seqno used for revocation (in a few slides)

Access vector cache (AVC)

- Want to minimize calls into security server
- AVC caches results of previous decisions
 - Note: Relies on simple enumerated permissions
- Decisions therefore cannot depend on parameters:
 - Andy can authorize expenses up to \$999.99
 - > Bob can run processes at priority 10 or higher
- Decisions also limited to two SIDs
 - Complicates file relabeling, which requires 3 checks:

Source	Target	Permission checked
Subject SID	Old file SID	Relabel-From
Subject SID	New file SID	Relabel-To
Old file SID	New file SID	Transition-From

31/43

AVC in a query

Client (SID C) (C) W Modify Object Request Object Manager Security Server Objects SID/Context Obj | Obj SID Map Access Query AVC Policy Logic Access Check (SID, SID, Perms) (Access Rules) Access Ruling Enforcement | Policy

AVC interface

```
int avc_has_perm_ref(
    security_id_t ssid, security_id_t tsid,
    security_class_t tclass, access_vector_t requested,
    avc_entry_ref_t *aeref);
```

- avc_entry_ref_t points to cached decision
 - Contains ssid, tsid, tclass, decision vec., & recently used info
- aeref argument is hint

33 / 43

- After first call, will be set to relevent AVC entry
- On subsequent calls speeds up lookup
- Example: New kernel check when binding a socket:

```
ret = avc_has_perm_ref(
   current->sid, sk->sid, sk->sclass,
   SOCKET__BIND, &sk->avcr);
```

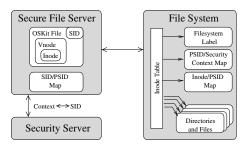
- Now sk->avcr is likely to be speed up next socket op

34/43

Revocation support

- Decisions may be cached in AVC entries
- Decisions may implicitly be cached in migrated permissions
 - E.g., Unix checks file write permission on open
 - But may want to disallow future writes even on open file
 - Write permission migrated into file descriptor
 - May also migrate into page tables/TLB w. mmap
 - Also may migrate into open sockets/pipes, or operations in progress
- AVC contains hooks for callbacks
 - After revoking in AVC, AVC makes callbacks to revoke migrated permissions
 - seqno can be used to ensure strict ordering of policy changes

Persistence



- Must label persistent objects in file system
 - Persistently map each file/directory to a security context
 - Security contexts are variable length, so add level of indirection
 - "Persistent SIDs" (PSIDs) numbers local to each file system

35/43 36/43

Transitioning SIDs

- May need to relabel objects
 - E.g., files in file system
- Processes may also want to transition their SIDs
 - Depends on existing permission, but also on program
 - SElinux allows programs to be defined as entrypoints
 - Thus, can restrict with which programs users enter a new SID (similar to the way setuid transitions uid on program entry)

SElinux contexts

In practice, SElinux contexts have four parts:

```
user role type level
system_u:system_r:sshd_t:s0
```

user is not Unix user ID, e.g.:

```
$ id
uid=1000(dm) gid=1000(dm) groups=1000(dm) 119(admin)
context=unconfined_u:unconfined_r:unconfined_t:s0-s0:c0.c255
$ /bin/su
Password:
# id
uid=0(root) gid=0(root) groups=0(root)
context=unconfined_u:unconfined_r:unconfined_t:s0-s0:c0.c255
# newrole -r system_r -t sysadm_t
Password:
# id -Z
unconfined_u:system_r:sysadm_tt:s0-s0:c0.c255
```

37 / 43

38 / 43

Users, roles, types

SElinux user is assigned on login, based on rules

- A user is allowed to assume different roles w. newrole
- But roles are restricted by SElinux (not Unix) users

Types

- Each role allows only certain types
 - Can check with seinfo -x --role=name
- Types allow non-hierarchical security policies
 - Each subject is assigned a domain, each object a type
 - Policy stated in terms of what each domain can to do each type
- Example: Suppose you wish to enforce that each invoice undergoes the following processing:
 - Receipt of the invoice recorded by a clerk
 - Receipt of of the merchandise verified by purchase officer
 - Payment of invoice approved by supervisor
- Can encode state of invoice by its type
 - Set transition rules to enforce all steps of process

39 / 43

40 / 43

Example: Loading kernel modules

```
(1) allow sysadm_t insmod_exec_t:file x_file_perms;
(2) allow sysadm_t insmod_t:process transition;
(3) allow insmod_t insmod_exec_t:process { entrypoint execute };
(4) allow insmod_t sysadm_t:fd inherit_fd_perms;
(5) allow insmod_t self:capability sys_module;
(6) allow insmod_t sysadm_t:process sigchld;
```

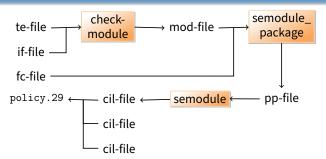
- 1. Allow sysadm domain to run insmod
- 2. Allow sysadm domain to transition to insmod
- 3. Allow insmod program to be entrypoint for insmod domain
- 4. Let insmod inherit file descriptors from sysadm
- 5. Let insmod use CAP_SYS_MODULE (load a kernel module)
- 6. Let insmod signal sysadm with SIGCHLD when done

Policy specification

- Very complicated sets of rules
 - E.g., on Fedora, sesearch --all | wc -1 shows 73K rules
 - Rules based mostly on types
- Allowed/restricted transitions very important
 - E.g., init can run initscripts, can run httpd
 - Nowadays systemd needs to be able to transition to arbitrary types
 - httpd program has special httpd_exec_t type, allows process to have httpd_t type.
 - Might label public_html directories so httpd can access them, but not access rest of home directory
- Can also use levels to enforce MLS
 - E.g., ":s0-s0:c0.c255" means process is at sensitivity s0 with no categories, but has all categories in clearance.

41/43 42/43

Policy construction



- Very low quality tooling around policy construction
 - Broken build systems, incompatible kernel policy formats, ...
- Hard to check /sys/fs/selinux/policy matches expectations
 - No single-pass decompilation, tools seem to hang on real policies
 - Even rebuilding from source is hard (e.g., actual compilation happens during RPM install, using tons of spec macros)

43 / 43